



MULTI MOVER INSTRUCTION MANUAL



CONTENTS

Specs	3
Parts Diagram	1
Assembly	5

TOOLS NEEDED

- Needle Nose Pliers
- Box Cutters / Utility Knife

MADE IN THE USA GUARANTEE



Our American made products are engineered, manufactured and assembled in Archbold, OH using USA made steel.



- Exceptional quality and service on every single product.
- Professional grade designs by our in house engineers.
- Industry leading warranties.
- Family owned and operated in the USA.

To view more products from American Cart & Rack scan the QR code with your phone or visit AmericanCartAndRack.com



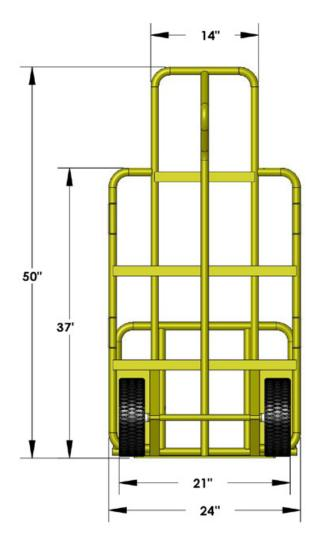
WARRANTY

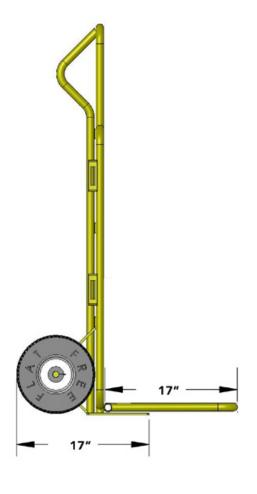
3 Year Limited Warranty. Carts, excluding any finishes, casters and wheels are warranted for three (3) years from date of original purchase. Casters and wheels are warranted for 90 days from date of original purchase. We will repair, without charge, any defect due to faulty material or workmanship. These warranties do not cover failures due to abuse, misuse, improper installation, accidental damage or when repairs or modifications have been made or attempted to be made by anyone other than Granite Industries. Any defective products that meet warranty specifications and Granite Industries approval, may be returned to the factory to be repaired or replaced free of charge. (Granite Industries will pay to ship replacement item(s) to the customer; however the customer is responsible for shipment of products to the factory.) This remedy is the sole remedy in contact, tort or otherwise, and Granite Industries is not liable for incidental. consequential or special damages. These warranties give you specific legal rights, and you may have other rights which vary from state to state. Should you have any questions, contact Granite Industries (Proof of purchase may be required).



Customer Service 877-447-2648 M-F, 8am - 5pm EST

MULTI MOVER SPECS

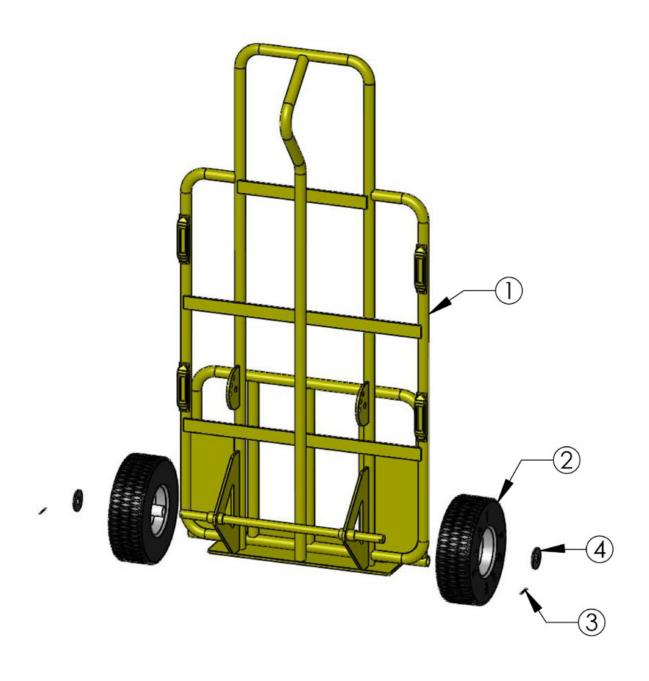




Overall Dimensions:	W:	24"	D:	28"	H:	50"
Foot Plate:	W:	23"	D:	17"		
Weight:	59 lk	os.	Cap	acity:	600	lbs.

 $^{{}^{\}star}\text{Measurements}$ taken with folding foot plate open

PARTS DIAGRAM



ITEM NO	QTY	PART NO	DESCRIPTION		
1	1	MI-12-4618	MULTI MOVER CART BODY		
2	2	PI-06-0115	10" STEEL HUB WHEEL		
3	2	PI-01-0226	1-1/4" COTTER PIN		
4	2	PI-01-0451	3/4" WASHER		


FRONT WHEEL ASSEMBLY

COMPONENTS				
ITEM NO	QTY	DESCRIPTION		
1	1	Multi Mover Cart Body		
2	2	10" Flat Free Steel Hub Wheel		
3	2	1-1/4" Cotter Pin		
4	2	3/4" Washer		

TOOLS

Needle Nose Pliers






Insert the wheels onto the front axle located towards the bottom of the Multi Mover. The offset side of the wheel should be facing the cart body.



Slide the washer onto the axle.



Insert the cotter pin and secure it by bending both ends outward with a needle nose pliers.



NOTES:		

NOTES:	



GRANITE INDUSTRIES

595 EAST LUGBILL ROAD 877-447-2648 SUPPORT@GRANITEIND.COM